Performance Studies of Scientific Applications on High Performance Computing Cluster with Big-Memory Footprint

> By Derrick Lee, Garrett Lord, Jesse Martinez, and Christopher Moore

Mentors: HB Chen, Parks Fields, Benjamin McClelland, Alfred Torrez

Computer Systems, Cluster, and Networking Summer Institute 2011





Outline

- Big Memory Footprint
 - Introduction
 - Applications
 - Devices Used
 - Types of Benchmarks
 - Results from Benchmarks
 - Future Development
 - Conclusion







Introduction

- We have conducted a sequence of benchmark tests that are related to the LANL Data Intensive Super Computing (DISC) project
- Virtualized Aggregation System
- The vSMP system will be well-suited to large memory problems.





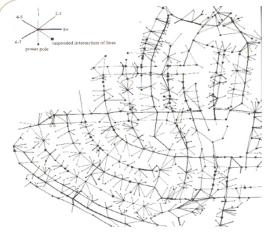


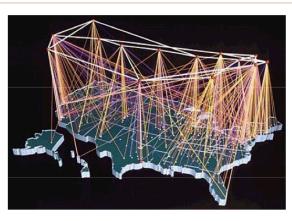
Graph problems arise from a variety of sources

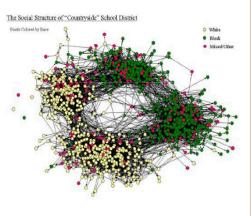
Power Distribution Networks

Internet backbone

Social Networks







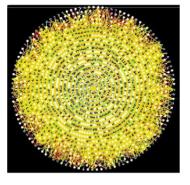
Graphs are everywhere!

ARCHEA



BACTERIA

Tree of Life



Protein-interaction networks

Ground Transportation

New Mexico



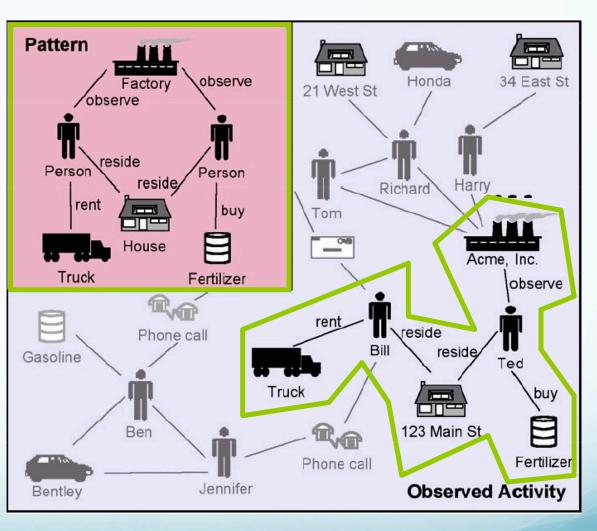




Application – Homeland Security: Terrorist Networks

- Certain activities are often suspicious not because of the characteristics of a single actor, but because of the interactions among a group of actors
- Interactions are modeled through a graph abstraction where there entities are represented by vertices, and their interactions are the directed edges in the graph

New Mexico







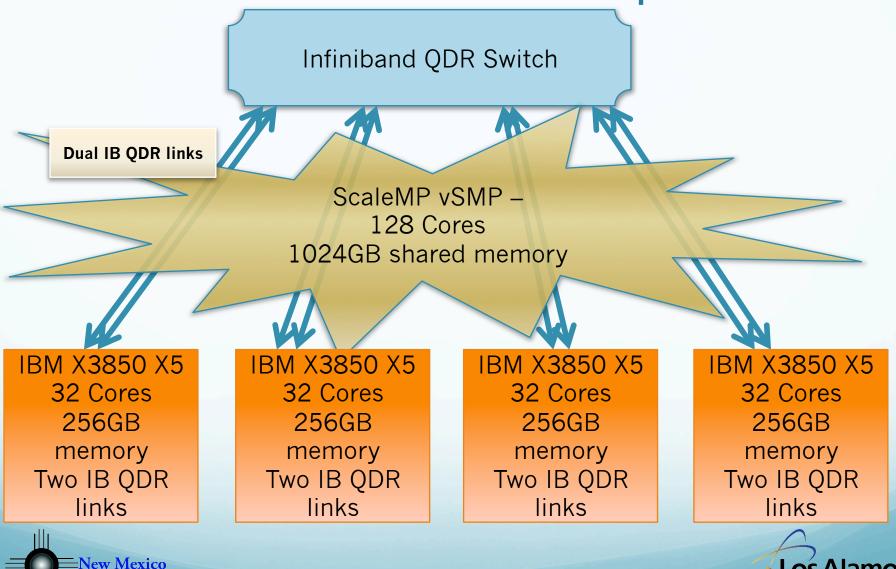
Devices

- 4x IBM x3850 X5 servers
 - RAM: 256 GB per Node
 - Total: 4x 256 GB = 1TB
 - 128 Cores
 - ScaleMP Virtual Aggregation
 - vSMP Foundation (i.e. Versatile SMP)
- SGI UV 100/1000 system 128 cores, 512GB memory, 2.67GHz/24MB E7- 8837 processors, remote testing account provided by SGI





Test Bed Setup

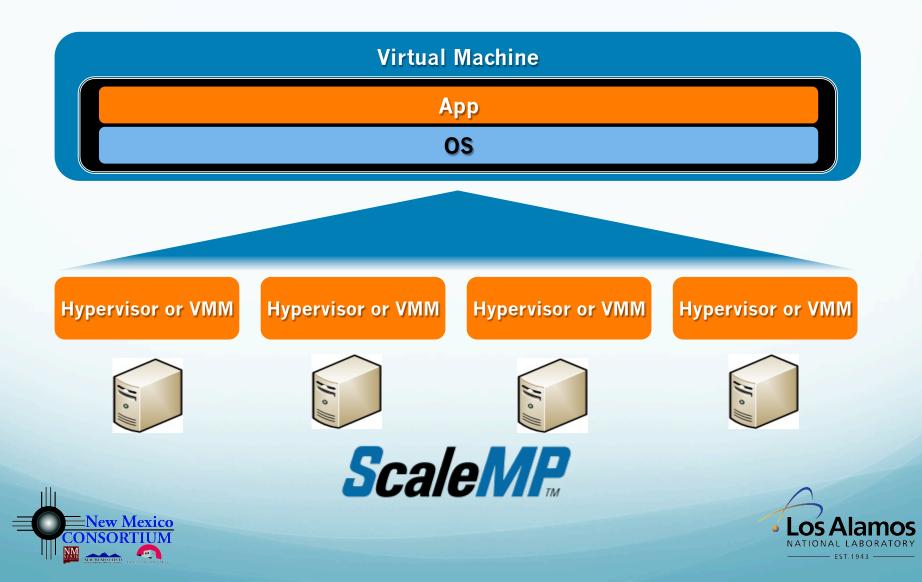


JATIONAL

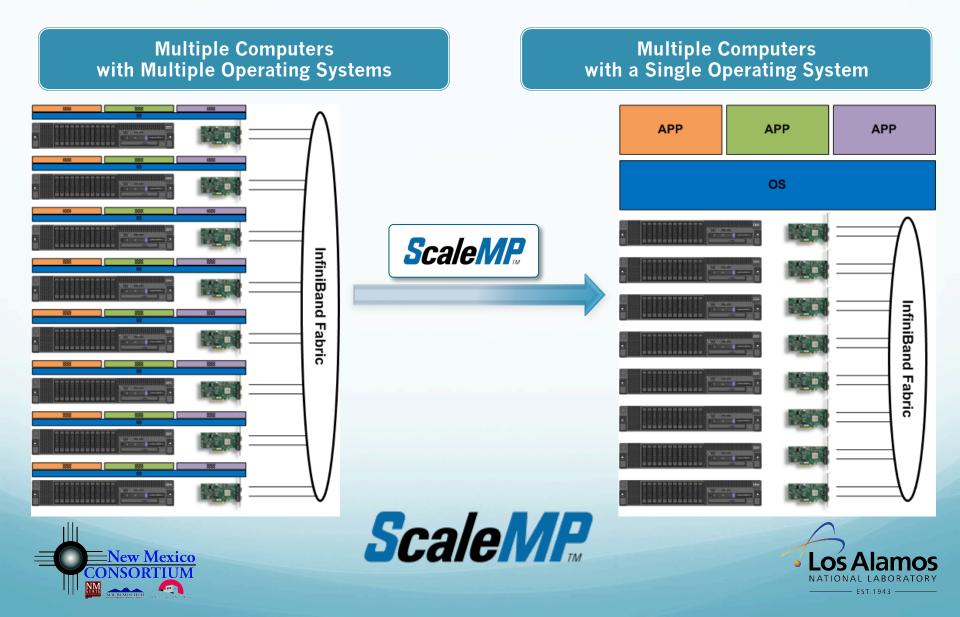
EST 1943



Concatenation of physical resources



How It Works



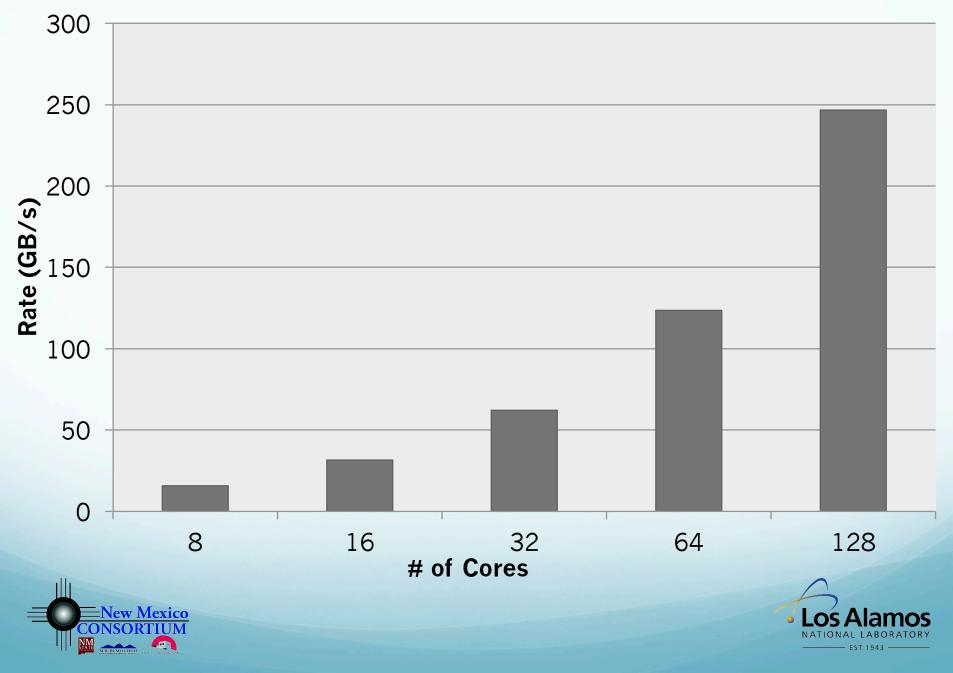
Benchmarks

- STREAM Bandwidth
 - Copy, Scale, Add, Triad
- Graph500
 - Traversed Edges per Second (TEPS)
 - Scales 24-30
 - Cores: 64 and 128

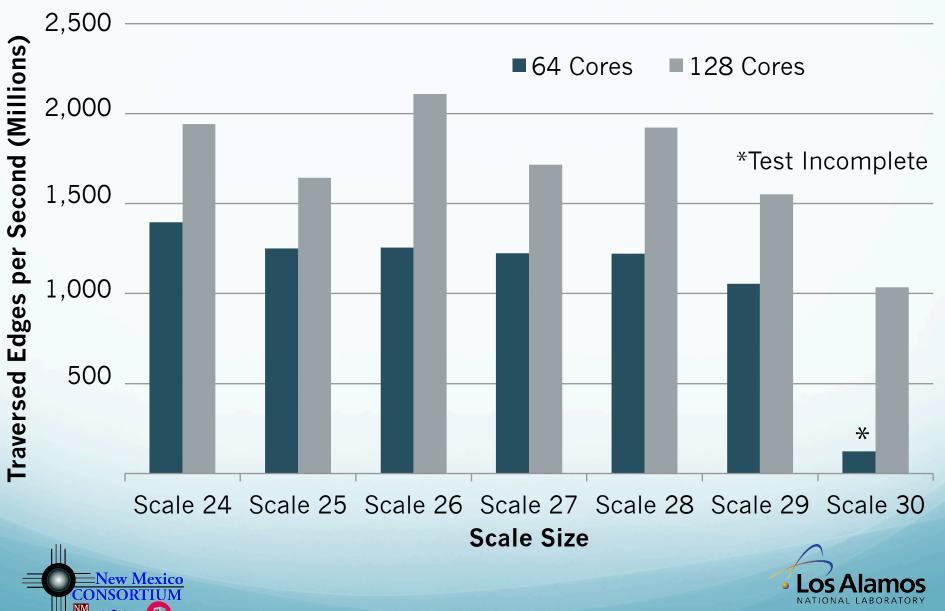




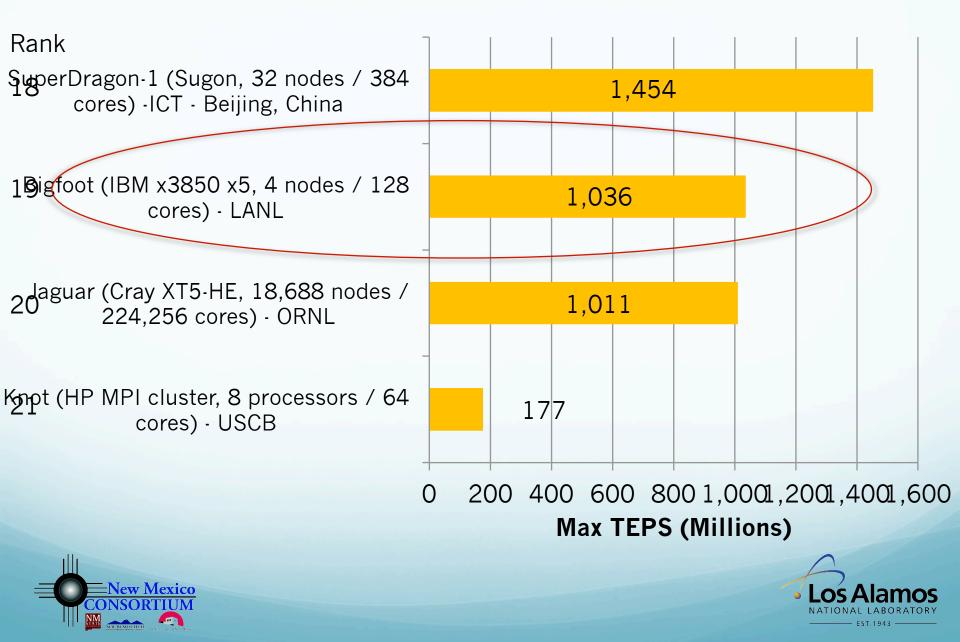
STREAM Results - Triad



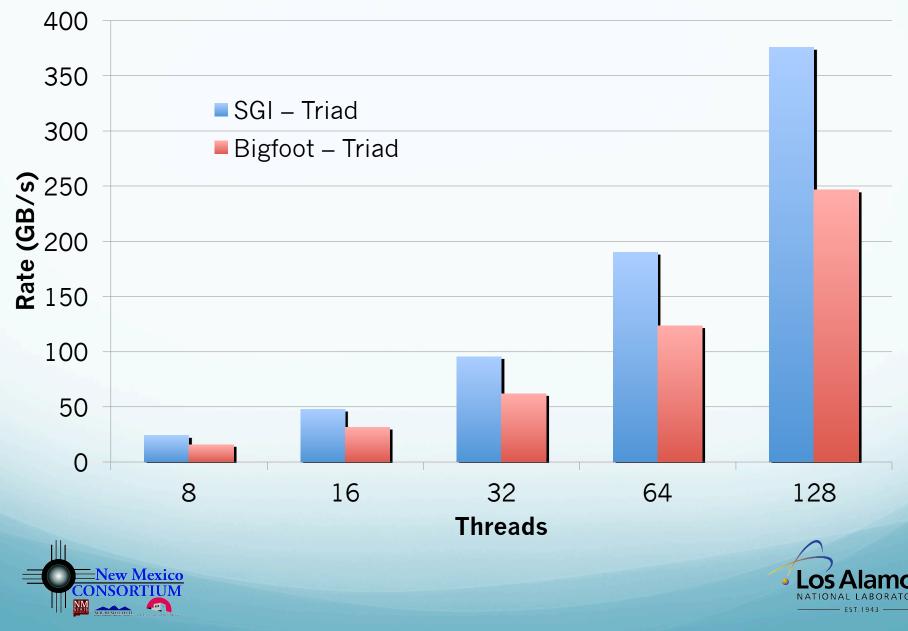
Graph 500 Results Max. TEPS



Graph 500 Results Compared to Current Placeholders



SGI UV 100 HW vs Big Memory Footprint SW -STREAM - MPI



Areas for Future Improvement

- Increasing RAM in each Node
- Adding SSDs for Swap File Systems
- Large Scale Graph Generation
- Large Data Analysis for Researchers
- Graph500 testing on SGI UV system
- Comparison of results from test beds
- Summit our Graph500 testing result from the scaleMP/IBM machine to Graph500 for SC11



Conclusion

- Large memory footprints provide performance increase for large data sets
- Graph 500 results showed potential increase for higher results.
- IBM aggregation system is more affordable compared to other machines for its current output





Questions?



